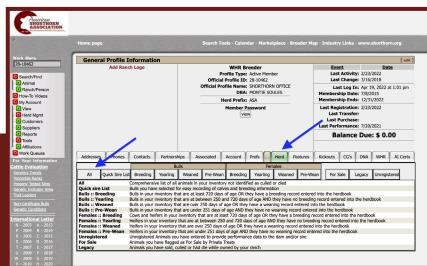
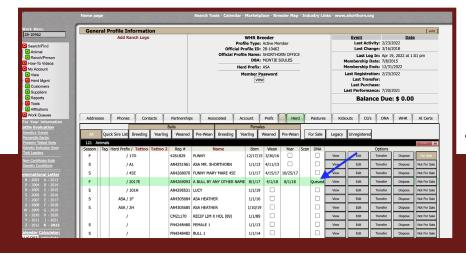
## **New DNA Submission Form Instructions**



1.

Begin by logging into your Digital Beef account. There are 2 ways to begin queueing up your animals to test. First, be sure you are on your General Profile Information page. Then click "Herd", followed by "All" which will bring up all active animals currently in your herd.





2.

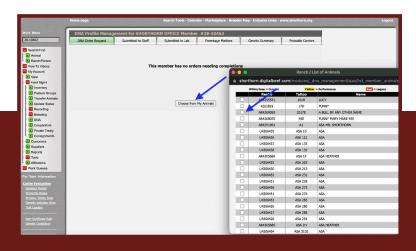
Next, click the box to the right of the animal you wish to test in the "DNA" column. It will then say "Queued". You can click as many animals at one time as you'd like.

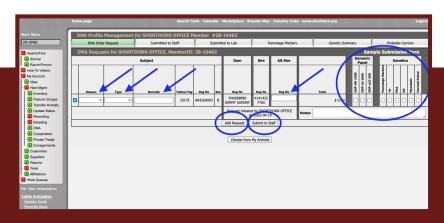
3.



4.

The second way to queue your animals is to simply start at step number 3. Here you will see the "Choose from My Animals" button. Click this to pull up a list of all animals - active, legacy (culled or transferred), and performance ("U" number animals). Click the box to the left of the animal to pull it into the queue.





5.

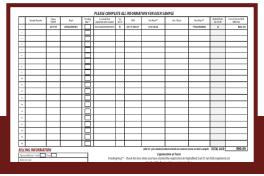
You'll see several options here, but notice that the chosen animal automatically fills in. The "Reason" column isn't required but is a useful tool. You can choose Al Sire or Donor Dam from it, and the tests needed to fulfill these requests are automatically checked. \*Note: parentage markers are included in 150K, 100K, and 25K tests, which is why this box is automatically checked. "Type" refers to the

sample type being tested. "Barcode" refers to the barcode on the blood/hair cards and TSUs (All Flex tags). If you don't yet have a card, or your card doesn't have a barcode, you can just leave this blank. If you want to test to a second sire, type their registration number in the "Alt Sire" column. If you need to add an animal to be tested, you can click "Add Request" and then search for that animal. When you are done filling everything out, click "Submit to Staff".

6.

The DNA submission form should pop up for you. You see that all your info should fill in the front side, and all the testing info should fill in the back side.

American Shorthorn Association DNA Testing Submission Form	
CUSTOMER INFORMATION	
Farm Name & Contact Person: SHORTHORN OFFICE	
ASA Member#:	28-10462
Phone:	(816) 599-7777
Email:	
Address:	7607 NW PRAIRIE VIEW RD
Gty/State/Zip:	KANSAS CITY, MO 64151-1544



7.

Next, all you need to do is print and send this form to the Shorthorn office with your samples! If you have questions, do not hesitate to reach out to the office.